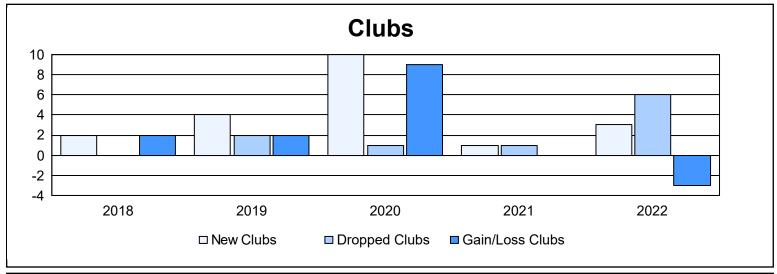
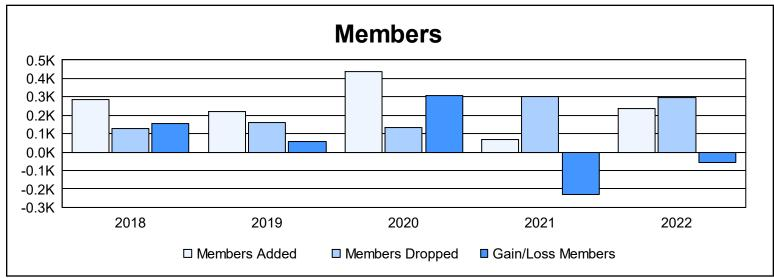
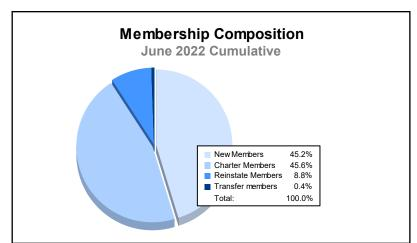
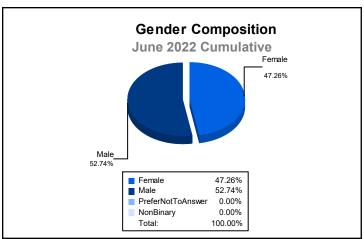
District 301A3 As of June 2022 Cumulative

Year	New Clubs	Dropped Clubs	Gain/ Loss Clubs	New Members	Charter Members	Reinstate Members	Transfer Members	Total Member Added	Total Members Dropped	Gain/ Loss Members
2017-2018	2	0	2	207	61	3	12	283	130	153
2018-2019	4	2	2	101	115	2	2	220	161	59
2019-2020	10	1	9	183	248	6	2	439	133	306
2020-2021	1	1	0	47	20	0	0	67	299	-232
2021-2022	3	6	-3	108	109	21	1	239	297	-58
Average	4	2	2	129	111	6	3	250	204	46









MBR0065 Page 2 of 2 10/11/2022 7:48:05AM